

Code	Project	Release	
ST22	A25-C	Α	TECHNICAL DATASHEET

MAGNETIC SENSOR MTS I

GENERAL CHARACTERISTICS

- · Magnetic sensor for linear and angular reading.
- · Resolutions up to 24,000 DPI.
- Contactless reading.
- Extremely easy and fast mounting of the entire measuring system, with wide alignment tolerances.
- Small size, to allow installation in narrow spaces.
- Magnetic band composed by a magnetized plastoferrite tape, with pole pitch 2.54+2.54 mm. The plastoferrite is supported by a stainless steel tape, already provided with the adhesive tape, for an easy application on the machine.
- To be used with magnetic band MP254.



MECHANICAL AND ELECTRICAL CHARACTERISTICS

MECHANICAL

- Magnetic sensor with die-cast body.
- Possibility to fix the magnetic sensor with M4 screws or with through M3 screws.
- Wide alignment tolerances.

ELECTRICAL

- · Very flexible power cable.
- Reading through positioning sensor based on magneto resistance, with AMR effect (Magnetic Anisotropy).
- · High signal stability.
- Electrical protection against inversion of power supply polarity and short circuits on output port.
- For applications where the maximum speed exceeds 1 m/s, it is necessary to use a cable suitable for continuous movements.
- CABLE

As a standard, the sensor is supplied with the following cable:

- 8-wire shielded cable \varnothing = 6.1 mm, PVC external sheath, with low friction coefficient, oil resistant;
- Conductors section: power supply 0.35 mm²; signals 0.14 mm².

PUR cable or cable with reduced section on request.

The cable's bending radius should not be lower than 60 mm.

LINE DRIVER	PUSH-PULL	CONDUCTOR COLOR	
Α	Α	Green	
Ā		Orange	
В	В	White	
B		Light-blue	
I ₀	I ₀	Brown	
Ī ₀		Yellow	
+ V	+ V	Red	
0 V	0 V	Blue	
SCH	SCH	Shield	

As a standard, the sensor is supplied with a 2-m cable. Longer lengths are available, with the following limits: $L_{max} = 10 \text{ m}$ sensor cable

 L_{max} = 10 m sensor cable L_{max} = 100 m sensor cable + cable extension *

Cod. MTS	1		
Pole pitch	2.54+2.54 mm		
Reference indexes	C = constant step (every 2.54 mm)		
Resolution	600 - 1,200 - 2,400 - 3,000 - 4,800 - 6,000 - 9,600 - 12,000 - 24,000 DPI		
Accuracy **	± 10 μm		
Max. traversing speed ***	1.2 m/s (24,000 DPI) 14 m/s (1,200 DPI)		
Max. frequency	300 kHz (up to 500 kHz on request)		
Repeatability	± 1 increment		
A, B and I₀ output signals	LINE DRIVER / PUSH-PULL		
Vibration resistance (EN 60068-2-6)	300 m/s ² [55 ÷ 2,000 Hz]		
Shock resistance (EN 60068-2-27)	1,000 m/s ² (11 ms)		
Protection class (EN 60529)	IP 67		
Operating temperature	0 °C ÷ 50° C		
Storage temperature	-20 °C ÷ 80° C		
Relative humidity	100%		
Power supply	5 ÷ 28 Vdc ± 5%		
Current consumption without load	60 mA _{MAX}		
Current consumption with load	140 mA _{MAX} (with 5 V and R = 120 Ω) 90 mA _{MAX} (with 28 V and R = 1.2 k Ω)		
Electrical connections	see related table		
Electrical protections	inversion of polarity and short circuits		
Weight	40 g		

Cable extensions need to have a 0.5 mm² section for power supply conductors.

The indicated speeds are referred to a maximum frequency of 300 kHz.

Pag. 1/2

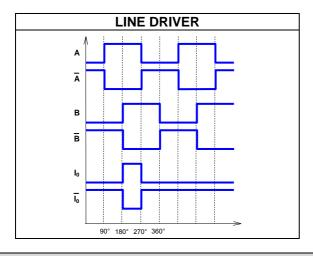
上海鑫天精密仪器有限公司 电话: 021-54321756 邮箱: shxintian@126.com 网址: www.gschi.com

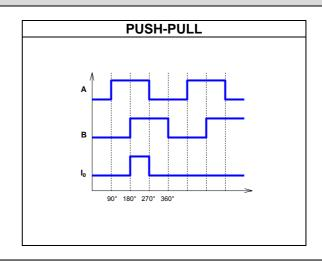
To obtain the declared accuracy values, it is necessary to respect the alignment tolerances prescribed by the Manufacturer. Better accuracy can be obtained by reducing the gap between the sensor and the magnetic band. With 600 DPI resolution, the accuracy is ± 14 μm.



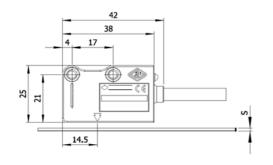
Code	Project	Release	
ST22	A25-C	Α	TECHNICAL DATASHEET

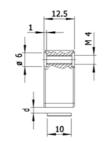
OUTPUT SIGNALS





SENSOR DIMENSIONS



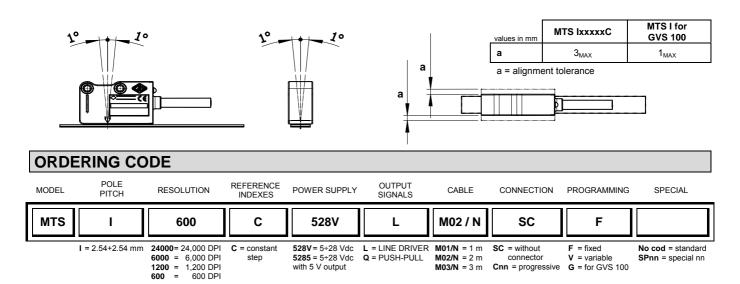


values in mm	MP254	MP254 + CV103	MP254 + SP202	MP254 + GVS 100
s	1.3	1.6	2.1	7.6
d	0.2 ÷ 1.4	1.1 _{MAX}	0.6 _{MAX}	0.3 ÷ 1

s = thickness

d = distance to be maintained between sensor and surface of the magnetic band (or eventual cover/support)

SENSOR ALIGNMENT TOLERANCES



Example TMAGNETIC SENSOR MTS I 600 C 528V L M02 / N SC F

step

with 5 V output

SPnn = special nn

M03/N = 3 m

Cnn = progressive

G = for GVS 100

网址: www.gschi.com